
V.10








ArchiMet







Technical description

Applications

Roads and highways, parking lots and large areas, roundabouts, pedestrian and bicycle paths, pedestrian crossing.

Fixing

• Suspended with M52x2 male threaded attachment

Materials

- · Die-cast aluminum housing
- \cdot Die-cast polycarbonate screen
- Stainless steel fasteners

· Silicone gasket between top and bottom parts

Finishes - powder coating

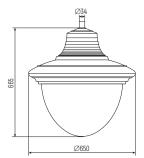
- Alcea Apex Black
- Alcea Apex Grey

Could be painted in any chosen color in RAL

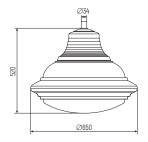
Recommended installation height	from 7 to 12 m	
Size	650x665 mm	
IP	65	
Supply voltage	220-240V	
Electrical insulation	Class I, II	
Power factor correction	PFC > cos φ 0.9	

Family V.10

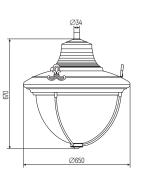
Suspended



V.10-01

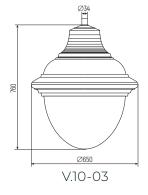


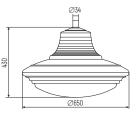
V.10-04



V.10-02







V.10-06



ENCLOUSURE PROTECTION Electrical auxiliaries

· Programmable electronic power supply with functions: DALI, 1-10V

Terminals wires max. section of 2.5 mm²

· Surge protection for differential/common mode up to 10kV

Power supply

Estimated life (L85 – Ta 25°C): >100,000h

SUPPLY VOLTAGE

220V-240V, 50/60Hz frequency

SURGE PROTECTION 10kV/10kV

POWER SUPPLY Programmable electronic

POWER FACTOR CORRECTION

PFC > $\cos \varphi$ 0.9

ELECTRICAL INSULATION Class II

ENCLOUSURE PROTECTION

Water and dust IP65

Flux sizes option

2700K	6728lm	58W	116lm/W
2700K	9718lm	86W	113Im/W
2700K	11880lm	108W	110lm/W
2700K	14464lm	128W	113lm/W
2700K	16611lm	147W	113lm/W
3000K	7308lm	58W	126lm/W
3000K	10578lm	86W	1231m/W
3000K	12960lm	108W	1201m/W
3000K	15744lm	128W	123lm/W
3000K	18081lm	147W	123lm/W
4000K	7888lm	58W	136lm/W
4000K	11438lm	86W	1331m/W
4000K	14040lm	108W	130lm/W
4000K	17024lm	128W	1331m/W
4000K	19551lm	147W	1331m/W

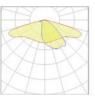
DALI, 1-10V

With the two-way digital DALI protocol lighting levels can be adjusted, consumption and system diagnostics monitored. By the analog signal 1-10V, the illumination levels regulation is enabled. Inside the products on the cabling board, space has been made to accommodate an electronic unit for remote management functionalities.

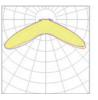
The optical system is composed of overlapping PMMA lenses with high performance and constant light transmission.

V.10 is equipped with highly efficient latest generation of LED Cree XP-L2 positioned on a ceramic base to provide high thermal conductivity and electrical insulation for a longer service life.

Type 1



Type 2





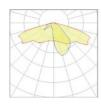
Type 4

Type 3






Type 5

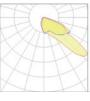




Type 6

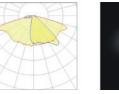


Type 7





Type 8





Photometric light distribution

Materials. The posts are made of steel, with cast iron elements. The luminaires are made of steel and die-cast aluminium.

Finishes. The standard colors are Apex Grey and Apex Black that are obtained from a chromatic combination, which has been developed after a long aesthetic research. Power coating for luminaire and liquid for the post.





