







ArchiMet





# Technical description

#### Applications

Roads and highways, parking lots and large areas, roundabouts, pedestrian and bicycle paths, pedestrian crossing.

#### Fixing

· Side mounting with flange with Ø50mm 3 central holes for fixing the lantern to the support

#### Materials

- · Die-cast aluminum housing
- · Die-cast polycarbonate screen
- Stainless steel fasteners

 $\cdot$  Silicone gasket between top and bottom parts

#### Finishes - powder coating

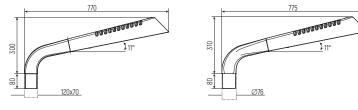
- Alcea Apex Black
- Alcea Apex Grey

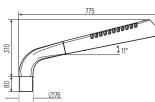
Could be painted in any chosen color in RAL

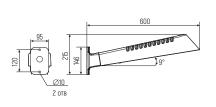
Recommended installation height	from 4 to 8 m	
Size	534x152 mm	
IP	65	
Supply voltage	220-240V	
Electrical insulation	Class I, II	
Power factor correction	PFC > cos φ 0.9	

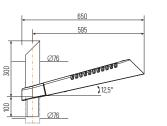
#### Family V.64

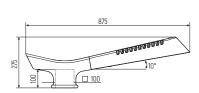
Side mounting











V.64-01





#### 🕷 (f 🗆

#### ENCLOUSURE PROTECTION Electrical auxiliaries

• Programmable electronic power supply with functions: DALI, 1-10V

• Terminals wires max. section of 2.5 mm<sup>2</sup>

• Surge protection for differential/common mode up to 10kV

#### Power supply

• Estimated life (L85 – Ta 25°C): >100,000h

#### SUPPLY VOLTAGE

220V-240V, 50/60Hz frequency

# SURGE PROTECTION

**POWER SUPPLY** Programmable electronic

#### POWER FACTOR CORRECTION

PFC >  $\cos \varphi$  0.9

ELECTRICAL INSULATION Class II

# ENCLOUSURE PROTECTION

Water and dust IP65

### Flux sizes option

2700K	3132lm	27W	116lm/W
2700K	4972lm	44W	113lm/W
2700K	6728lm	58W	116lm/W
2700K	9718lm	86W	113lm/W
3000K	3402lm	27W	1261m/W
3000K	5412lm	44W	1231m/W
3000K	7308lm	58W	126lm/W
3000K	10578lm	86W	1231m/W
4000K	3672lm	27W	136lm/W
4000K	5852lm	44W	1331m/W
4000K	7888lm	58W	136lm/W
4000K	11438lm	86W	1331m/W

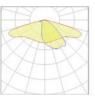
#### DALI, 1-10V

With the two-way digital DALI protocol lighting levels can be adjusted, consumption and system diagnostics monitored. By the analog signal 1-10V, the illumination levels regulation is enabled. Inside the products on the cabling board, space has been made to accommodate an electronic unit for remote management functionalities.

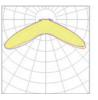
The optical system is composed of overlapping PMMA lenses with high performance and constant light transmission.

V.64 is equipped with highly efficient latest generation of LED Cree XP-L2 positioned on a ceramic base to provide high thermal conductivity and electrical insulation for a longer service life.

# Type 1



#### Type 2





### Type 4

Type 3






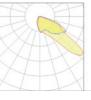




#### Type 6

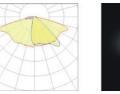


Type 7











## Photometric light distribution

**Materials.** "ArchiMet" has launched its own production of seamless steel conical production line by induction heating. Laser-cut door with a special lock. Hot-Galvanized. Pole thickness 5mm. The luminaire is made of die-cast aluminium.

**Finishes.** The standard colors are Apex Grey and Apex Black that are obtained from a chromatic combination, which has been developed after a long aesthetic research. Power coating for luminaire and liquid for the post.







