




www.archimet-apex.com











# **V.27**

# Technical description



## Applications

Roads and highways, parking lots and large areas, roundabouts, pedestrian and bicycle paths, pedestrian crossing.

## Fixing

· Post top with flange with Ø50mm 3 central holes for fixing the lantern to the support

· Suspended with M52x2 male threaded attachment

#### Materials

- · Die-cast aluminum housing
- $\cdot$  Die-cast polycarbonate screen
- Stainless steel fasteners

 $\cdot$  Silicone gasket between top and bottom parts

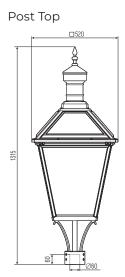
## Finishes - powder coating

- Alcea Apex Black
- Alcea Apex Grey

Could be painted in any chosen color in RAL

Recommended installation height	from 4 to 6 m	
Size	520x1315 mm	
IP	65	
Supply voltage	220-240V	
Electrical insulation	Class I, II	
Power factor correction	PFC > cos φ 0.9	

## Family V.27




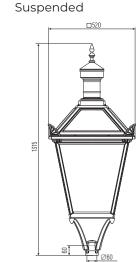
□520 1315

|-]

chiMet

V.27-01





#### 🕷 (f 🗆

#### ENCLOUSURE PROTECTION Electrical auxiliaries

• Programmable electronic power supply with functions: DALI, 1-10V

• Terminals wires max. section of 2.5 mm<sup>2</sup>

• Surge protection for differential/common mode up to 10kV

### Power supply

• Estimated life (L85 – Ta 25°C): >100,000h

# SUPPLY VOLTAGE

220V-240V, 50/60Hz frequency

#### SURGE PROTECTION 10kV/10kV

**POWER SUPPLY** Programmable electronic

## POWER FACTOR CORRECTION

PFC >  $\cos \varphi$  0.9

ELECTRICAL INSULATION Class II

# ENCLOUSURE PROTECTION

Water and dust IP65

# Flux sizes option

2700K	3051lm	27W	113lm/W
2700K	4840lm	44W	110lm/W
2700K	6554lm	58W	113lm/W
3000K	3321lm	27W	1231m/W
3000K	5280lm	44W	120lm/W
3000K	7134lm	58W	1231m/W
4000K	3591lm	27W	1331m/W
4000K	5720lm	44W	130lm/W
4000K	77141lm	58W	1331m/W

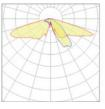
#### DALI, 1-10V

With the two-way digital DALI protocol lighting levels can be adjusted, consumption and system diagnostics monitored. By the analog signal 1-10V, the illumination levels regulation is enabled. Inside the products on the cabling board, space has been made to accommodate an electronic unit for remote management functionalities.

The optical system is composed of overlapping PMMA lenses with high performance and constant light transmission.

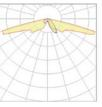
V.27 is equipped with highly efficient latest generation of LED Cree XP-L2 positioned on a ceramic base to provide high thermal conductivity and electrical insulation for a longer service life.

# Type 18



Photometric light distribution

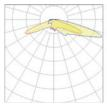
## Type 19



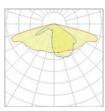




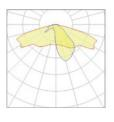
# Type 3



## Type 4



Type 5













**Materials.** The posts are made of steel, with cast iron elements. The luminaires are made of steel and die-cast aluminium.

**Finishes.** The standard colors are Apex Grey and Apex Black that are obtained from a chromatic combination, which has been developed after a long aesthetic research. Power coating for luminaire and liquid for the post.

ArchiMet

